100 ICW6-T

Product Data Sheet









Key Points

- Product designed and developed in France by Focal
- Compact product with shallow mounting depth
- 100V/70V mode by switch
- Ready-to-paint grille

Technical Specifications

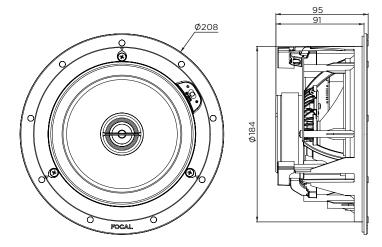
Туре	In-wall/In-celling - 2-way coaxial for 100V/70V line installation			
Drivers	6 ^{1/2} " (16.5cm) Polyglass Midbass 1" (25mm) Aluminium inverted dome Tweeter			
Sensitivity (2.83V/1m)	89dB			
Frequency response (+/-3dB)	62Hz - 23kHz			
Low frequency point (-6dB)	50Hz			
Power in 70V	4/7.5/15W			
Power in 100V	8/15/30W			
External dimensions (Ø/Depth)	8 ^{3/16} x3 ^{3/4} " (208x95mm)			
Cut-Out diameter	7 ^{1/4} " (184mm)			
Depth from wall	3 ^{5/8} " (91mm)			
Net weight (with front grille)	3.75lbs (1.7kg)			
Packing dimensions (WxDxH)	8 ^{1/4} x8 ^{1/4} x6 ^{11/16} " (270x270x170mm)			
Total weight (with packaging)	6.61lbs (3kg)			

Selectable power table

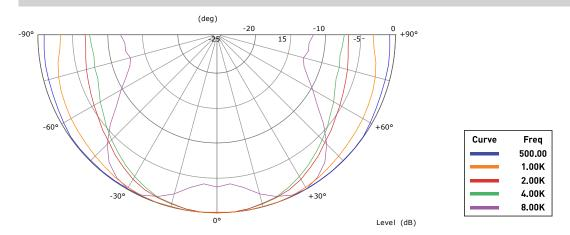
70V	4W	7.5W	15W
100V	8W	15W	30W



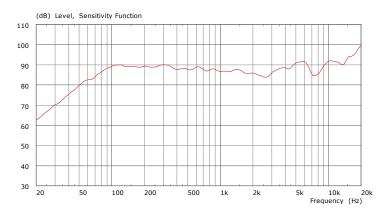
Dimensions (mm)



Measurements Directivity



Frequency Response



100 ICW6-T Speaker level Calculation Table

	Power/Distance	1m	2m	5m
	1W (2.83V)	89dB	83dB	75dB
	5W (8.94V)	96dB	90dB	82dB
	10W (12.6V)	99dB	93dB	85dB
	20W (15.5V)	102dB	96dB	88dB

Summary	125Hz	250Hz	500Hz	1kHz	2kHz	4kHz	8 kHz
SPL (2.83V/1m) (dB)	90	89	89	88	87	89	87
Opening angle at -6dB	180°	180°	180°	180°	140°	120°	100°