3001CW6

Product Data Sheet



Magnets for mounting magnetic grilles with anti-vibration pads.



Easy Quick Install system. No tools required. System compatible with wall/ceiling from $O^{3/16''}$ to $1^{3/16''}$ (5 to 30mm).

Handles to attach the speaker to the mounting frame without tools.



6.5" (16.5cm) Flax midbass. Flax Membrane: neutrality and sound definition.

Product rear protection against dust.

Tweeter adjustment Off-axis response -3dB, OdB, +3dB. optimized. Treble equalisation depending on the room acoustics.







Key points

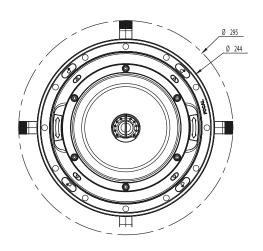
- 2-way speaker for custom install
- No tools required to install the product
- Loudspeaker developed and manufactured in France by Focal
- · Delivered with ready-to-paint square and circular front grilles and painting protective mask
- Off-axis response control (Tweeter rotation and gain adjustment)

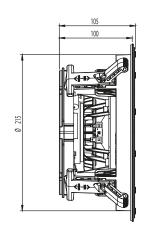
Technical specifications

Туре	2-Way			
Drivers	6½" (16.5cm) Flax Mid-bass 1" (25mm) Al/Mg inverted dome Tweeter			
Sensitivity (2.83 V/1m)	89dB			
Frequençy response (+/-3dB)	65Hz - 28kHz			
Low frequency point (-6dB)	45Hz			
Nominal impedance	8 Ohms			
Minimal impedance	4.8 Ohms			
Recommended amplifier power	25 - 130W			
Dimensions (Ø/depth)	9 ³⁹⁶⁴ x 4 ⁹⁶⁴ " (244x105mm)			
Cut-Out diameter	8 ¹² " (216mm)			
Depth behind surface	3 ¹⁵¹⁶ " (100mm)			
Net weight (with grille)	5.29 lbs (2.4kg)			
Box dimensions (WxDxH)	12 ¹³⁶⁴ x 12 ¹³⁶⁴ x 10 ⁵⁸ (310x310x270mm)			
Total weight in box	8.6 lbs (3.9kg)			



Dimensions

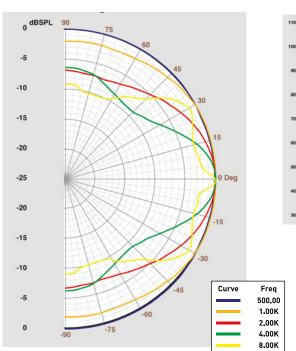


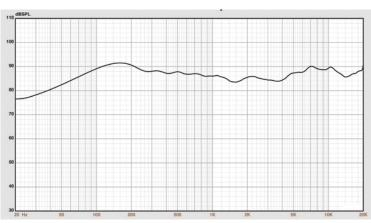


Measurements

Directivity

Frequency response





ICW6 speaker level calculation table

Power/Distance	1m	2m	5m	
1 W (2.83V)	89dB	83dB	75dB	
5 W (6.32V)	96dB	90dB	82dB	
10 W (8.94V)	99dB	93dB	85dB	
20 W (12,6V)	102dB	96dB	88dB	

Summary	125Hz	250Hz	500Hz	1kHz	2kHz	4kHz	8kHz
SPL (2.83V/1m)(dB)	90	89	88	87	87	86	89
Opening angle at -6dB	180°	180°	180°	180°	105°	60°	90°

